FOR LEASE

BALDWIN EAST A COMMERCIAL & LIGHT INDUSTIAL PARK

100,000 SF TOTAL

Baldwin East is a 12 ½ acre Commercial and Light Industrial Park located just a short distance from I-94 in Baldwin, Wisconsin. The property consists of the former Dairyland Power Building, which is a Multi-Tenant 40,000 SF Building, along with a 60,000 SF Multi-Tenant Office/Warehouse Building.



Office & Showroom Space

Warehouse & Production Space

Outdoor Storage

Dock & Drive-In Doors

Heavy Three Phase Power





FOR MORE INFORMATION CONTACT: Kevin J. LaCasse | 651.216.4858 | klacasse@greystone-commercial.com

REMODEL UNDERWAY!



DAIRYLAND BUILDING

OFFICE/SHOWROOM/PRODUCTION

- Two Story Multi-Tenant Building With Elevator
- New Tenant Entrances and Windows
- New Asphalt Drives and Parking Areas
- 480 Volt Three Phase Power
- Dock & Drive In Doors







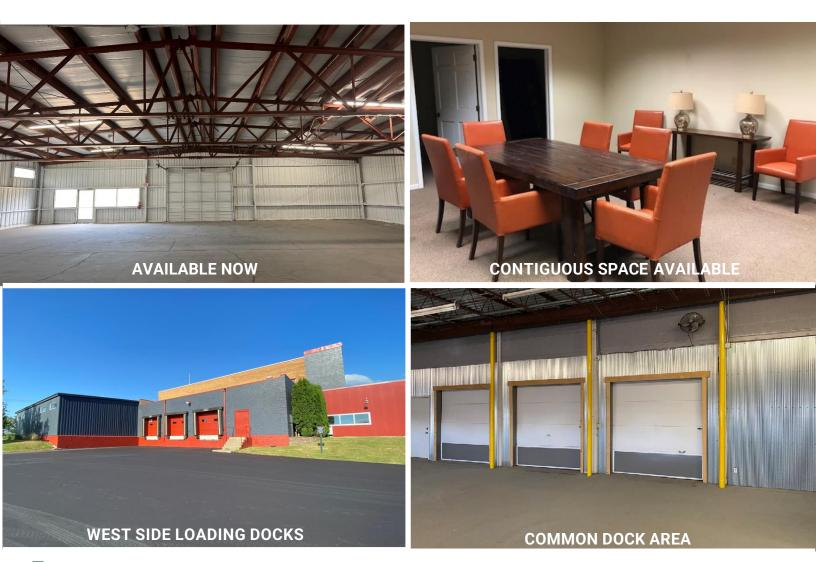
FOR MORE INFORMATION CONTACT: **Kevin J. LaCasse** <u>|651.216.4858|klacasse@greystone-commercial.com</u>

NEW FACADE COMING! DAIRYLAND SHOWROOM



- New Parapet Wall, Windows & Signage Coming
- High Ceiling & Open Floor Plan
- 480 Volt Power Available
- Interior & Exterior Dock Doors








FOR MORE INFORMATION CONTACT: Kevin J. LaCasse | 651.216.4858 | klacasse@greystone-commercial.com




IMPROVEMENTS COMING! 60,000 SF BUILDING

OFFICE/SHOWROOM/WAREHOUSE

- New Windows, Entries and Signage Coming
- New Asphalt Drives and Parking
- 480 Volt Three Phase Power
- Dock & Drive In Doors
- Possible Outside Storage







FOR MORE INFORMATION CONTACT: Kevin J. LaCasse | 651.216.4858 | klacasse@greystone-commercial.com

